

## WALL ZWALL BASKETBALL

CHOKING HAZARD-Small parts. Not for children under 3 years.

WARNING:

AGES 4+


Be sure to read these instructions before sticking your rim to the wall. Retain this booklet for removal instructions.



- Apply to glass, mirrors, or other smooth, flat surfaces. Adult assistance recommended.
- BEFORE ATTACHING TO WALL: Prior to application, wipe away any dust and debris from surface. Surface must be dry.
- Adhesive may remove material from certain surfaces.
- Do not use on wallpaper
- Do not hang hoop over bed.

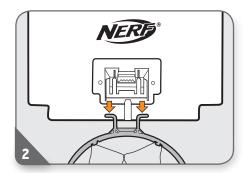
NOTE : Adhesive will damage wall surface if removed improperly. Follow assembly and removal instructions carefully.

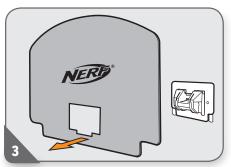
## ASSEMBLY

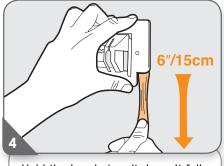


## TO REMOVE









Hold the bracket so it doesn't fall. Slowly pull the tab straight down against the wall until the strip releases. Repeat for second strip.

Not suitable for children under 3 years because of small parts - choking hazard.



3M and Command are trademarks of 3M.



®\* and/or TM\* & © 2009 Hasbro. All Rights Reserved. TM & ® denote U.S. Trademarks.

97600/958760900 Asst.

PN 6983530000

Product and colors may vary.



Questions? Call: 1-800-327-8264